

RESEARCH ARTICLE

Open Access

Impact of evergreening on patients and health insurance: a meta analysis and reimbursement cost analysis of citalopram/escitalopram antidepressants

Ali A Alkhafaji^{1,2}, Ludovic Tringuart^{1,2,3,4}, Gabriel Baron^{1,2}, Moïse Desvarieux^{2,5,6} and Philippe Ravaud^{1,2,3,4,5,6*}

Abstract

Background: "Evergreening" refers to the numerous strategies whereby owners of pharmaceutical products use patent laws and minor drug modifications to extend their monopoly privileges on the drug. We aimed to evaluate the impact of evergreening through the case study of the antidepressant citalopram and its chiral switch form escitalopram by evaluating treatment efficacy and acceptability for patients, as well as health insurance costs for society.

Methods: To assess efficacy and acceptability, we performed meta-analyses for efficacy and acceptability. We compared direct evidence (meta-analysis of results of head-to-head trials) and indirect evidence (adjusted indirect comparison of results of placebo-controlled trials). To assess health insurance costs, we analyzed individual reimbursement data from a representative sample of the French National Health Insurance Inter-regime Information System (SNIIR-AM) from 2003 to 2010, which allowed for projecting these results to the whole SNIIR-AM population (53 million people).

Results: In the meta-analysis of seven head-to-head trials (2,174 patients), efficacy was significantly better for escitalopram than citalopram (combined odds ratio (OR) 1.60 (95% confidence interval 1.05 to 2.46)). However, for the adjusted indirect comparison of 10 citalopram and 12 escitalopram placebo-controlled trials, 2,984 and 3,777 patients respectively, efficacy was similar for the two drug forms (combined indirect OR 1.03 (0.82 to 1.30)). Because of the discrepancy, we could not combine direct and indirect data (test of inconsistency, P = 0.07). A similar discrepancy was found for treatment acceptability. The overall reimbursement cost burden for the citalopram, escitalopram and its generic forms was 120.6 million Euros in 2010, with 96.8 million Euros for escitalopram.

Conclusions: The clinical benefit of escitalopram versus citalopram remains uncertain. In our case of evergreening, escitalopram represented a substantially high proportion of the overall reimbursement cost burden as compared with citalogram and the generic forms.

Keywords: Evergreening, Meta-analysis, Health Insurance Reimbursement, Escitalopram, Citalopram, Chiral switch, French health information system, generic drugs

Introduction

Evergreening refers to owners of pharmaceutical products using numerous strategies, such as patent laws and minor drug modifications, to extend their monopoly privileges with their products [1-3]. Typically, these

strategies are developed before expiry of the patent of an original drug, usually a high-revenue drug [4-6]. If they succeed, they result in an extension of the patent protection period or a new patent for a minimally modified version of the drug.

A consequence of evergreening is delayed entry of generic drugs into the market with extension of the original drug patent or competition between the patent-protected minimally modified version of the drug and generic

¹Centre d'Epidémiologie Clinique, Hôpital Hôtel-Dieu, Assistance Publique-Hôpitaux de Paris, 1 place du parvis Notre Dame, Paris, 75004, France Full list of author information is available at the end of the article



^{*} Correspondence: philippe.ravaud@htd.aphp.fr

drugs [7]. This situation might increase drug reimbursement costs by keeping the cheaper generic versions completely or partly out of the market [8]. Pharmaceutical companies defend evergreening practices and claim that revised formulas benefit patients (for example, by improving adherence) and the drug industry (for example, by providing incentives for companies to engage in incremental innovation) [9-11].

Minimal modifications used in evergreening include use of a different salt or molecule as an additive to the main drug components, change in formulation, modified release or change in route of administration [12,13]. An enantiomer patent is another form of evergreening based on a chiral switch (that is, from a chiral drug developed as a racemic mixture to a single enantiomer) [14]. Single-enantiomer drugs represent more than 50% of the top-selling 100 drugs worldwide [15].

A typical example of this strategy was the case of citalopram/escitalopram, two antidepressants. The Lundbeck company's patent on citalopram has run out in many countries [15]. The company launched a single-enantiomer drug, escitalopram, before the patent on the original drug expired and significantly increased its advertising campaigns to promote the new form [16]. However, the clinical superiority of escitalopram over citalopram is still debated [15]. Moreover, previous evergreening's societal burden analyses, dedicated to other evergreening examples, were based on projections of market shares and health insurance reimbursement costs [4,17].

We aimed to evaluate the impact of evergreening citalopram with the chiral switch form escitalopram on efficacy and treatment acceptability for patients, as well as health insurance costs for society.

Methods

We investigated the relative efficacy and acceptability of citalopram and escitalopram by performing meta-analyses for direct evidence (meta-analyses of results of head-to-head trials) and indirect evidence (adjusted indirect comparison of results of placebo-controlled trials). Health insurance costs were analyzed through reimbursement data for citalopram, its generic forms and escitalopram from the French national health insurance information system.

Assessment of relative efficacy of escitalopram and citalopram

Identification and selection of randomized controlled trials

We identified randomized controlled trials by systematically identifying reviews published from 2000 to 2011 and trial results published from 2011 to 2012 [18], see Section 1, Additional file 1.

Eligible reviews assessed the efficacy of citalopram or escitalopram in adults with major depression based on

randomized trials. We searched several bibliographical databases for reviews published between January 2000 and March 2011, and four repositories of national health technology agencies, as well as the FDA. See Section 1, Additional file 1.

Eligible randomized trials assessed acute treatment efficacy, which was defined as eight-week treatment efficacy of citalopram versus escitalopram or citalopram and/or escitalopram versus placebo in patients with major depression, see Section 1, Additional file 1 for detailed selection criteria. First, we screened selected reviews and listed all included trials. The eligibility of trials was assessed independently by two reviewers, with disagreements resolved by consensus. Then, we searched for trial results published from March 2011 to February 2012 in MEDLINE and EMBASE. Finally, we searched for trial results in databases from Lundbeck and Forest registries [19,20]. We also contacted Lundbeck/France for a list of clinical trials for the two medications.

Outcome measures

We assessed acute treatment efficacy, which was defined as eight-week treatment. When the depression outcome was measured at several timepoints, we extracted outcome data at eight weeks. If not reported, we extracted outcome data for the closest time points, ranging from 4 to 12 weeks [21,22], see Sections 1 and 2, Additional file 1 for details about data extraction. We used outcome data for the Montgomery-Åsberg depression rating scale (MADRS) and, if not reported, the Hamilton scale. Efficacy was assessed by the proportion of responders in each treatment group, defined as patients with a decrease in depression score from baseline to follow-up of at least 50%, see Section 2, Additional file 1.

We assessed treatment acceptability by the proportion of patients who did not drop out of the allocated treatment during the short-term treatment period (completers), see Section 2, Additional file 1. Data were extracted by two reviewers independently. Disagreements were resolved by discussion. If outcome data were available from FDA reports and other sources, priority was given to FDA data, because the FDA re-analyses of raw data from the sponsor adhered to the pre-specified statistical methods in the trial protocol [23].

Meta-analysis of head-to-head trials and adjusted indirect comparisons of placebo-controlled trials

First, we performed a meta-analysis of head-to-head trials. Then, we performed an adjusted indirect evaluation of the relative efficacy of each treatment compared to placebo using Bucher's method [24]. The effect of treatment was measured by odds ratios (ORs) and 95% confidence intervals (95% CIs). Combined estimates were calculated by fixed- and random-effects models. The two models always showed similar results [25]. In cases of significant treatment effect, we re-expressed the results in terms of

number needed to treat (NNT). We computed the NNT from the combined ORs and by considering low and high response rates for the control group, defined as the lower and upper bounds of the 95% CI for the combined response rate across control groups in the meta-analysis.

We assessed heterogeneity of treatment effect estimates across trials using the I² statistic. We assessed similarity (whether citalopram and escitalopram placebo-controlled trials were similar for moderators of relative treatment effect) by comparing clinical and methodological characteristics of randomized comparisons [26]. We assessed inconsistency between the direct and adjusted indirect estimate by the difference between the two estimates and associated 95% CIs and tested whether it was statistically significant [27].

We assessed small-study effects by funnel plots [28]. Sensitivity analyses for direct and adjusted indirect comparisons involved re-analyzing data after excluding head-to-head trials without comparable dosages and excluding placebo-controlled trials as soon as the treated group did not receive defined daily dose (DDD) dosages, respectively. In addition, sensitivity analyses were performed excluding trials with imputed outcome data and trials of older adults only.

Assessment of reimbursement costs for citalopram, its generic drugs and escitalopram

To assess the reimbursement burden of the three drug forms on the French general health insurance regimes, we analyzed data from the French national health insurance information system (Système National d'Information Inter-Régimes de l'Assurance Maladie, SNIIR-AM).

Data sources

The SNIIR-AM contains anonymous and comprehensive data on health spending reimbursements from 2003. In 2009, it covered 86% of the French population, approximately 53 million people. We used a random representative sample (1/97) of SNIIR-AM, the Echantillon généraliste de bénéficiaires (EGB). In 2009, the EGB consisted of about 500,000 beneficiaries [29,30]. We searched the EGB database using French identifiers for drug products for the three drug forms. We examined all reimbursement claims for the drugs between January 2003 and December 2010, given that generic citalopram was introduced in December 2003 and escitalopram was introduced in June 2005 in France.

Reimbursement cost analysis

To illustrate changes in consumption pattern, we calculated the monthly number of reimbursements and monthly consumption in DDD units for the three drug forms. According to the World Health Organization, the DDD is the assumed average maintenance dose per day for a drug used for its main indication in adults. The DDD is 20 mg for citalopram and 10 mg for escitalopram [31].

To illustrate the evolution of spending, we calculated the total monthly reimbursement costs for the three drug forms. For all data, we produced time series plots. Because the EGB sample is representative of the SNIIR-AM population, we projected our analyses by dividing all results by the sampling fraction so that estimates reflected the whole SNIIR-AM population [30].

Analyses involved use of Stata MP v10.0 (Stata Corp., College Station, TX, USA). A P < 0.05 was considered statistically significant.

Results

Assessment of relative efficacy of citalopram and escitalopram

Of 248 records, we selected 41 reviews (Figure 1). In addition, we identified four reports from health technology assessment agencies. From the 45 selected reviews, we identified 81 full-text reports concerning potentially eligible randomized clinical trials and we selected 22 eligible randomized controlled trials (RCTs) (Figure 1). Search for trials, from 2011 to 2012, yielded one additional eligible trial [32]. No additional trial from manufacturer registries or Lundbeck's list of trials was identified.

For the 23 RCTs, 4 had published results only, 6 had unpublished results only and 13 had both published and unpublished results. The trials provided for 29 randomized comparisons: 7 between citalopram and escitalopram, 12 between escitalopram and placebo and 10 between citalopram and placebo; 3 trials provided a closed loop comparison of citalopram, escitalopram and placebo (See Sections 3 and 4, Additional file 1).

A total of 2,569, 2,412 and 2,376 participants were allocated to escitalopram, citalopram and placebo, respectively. Elderly patients were included in four trials. Outcome assessment times ranged from 4 to 12 weeks. All trials were sponsored by pharmaceutical companies, except one by the Chinese National Institute for Pharmaceutical Research, (See Section 5, Additional file 1).

Meta-analysis of head-to-head trials

Of seven identified head-to-head randomized comparisons, all showed the superiority of escitalopram over citalopram except Ou 2011 [32]. Escitalopram was associated with higher response as compared with citalopram (random-effects model, combined OR 1.60 (95% CI 1.05 to .46)) (See Section 8, Additional file 1). This combined OR would translate to a NNT of 8.5 and 9.6 patients to achieve an additional response with escitalopram compared to citalopram, when the control response rate is lower (47%) or higher (61%). Heterogeneity was considerable across trials ($I^2 = 80\%$; $\tau^2 = 0.26$), but mainly because of one trial, Yevtushenko 2007, which showed outlying results. The funnel plot of the seven comparisons did not reveal asymmetry; see Section 9, Additional file 1.

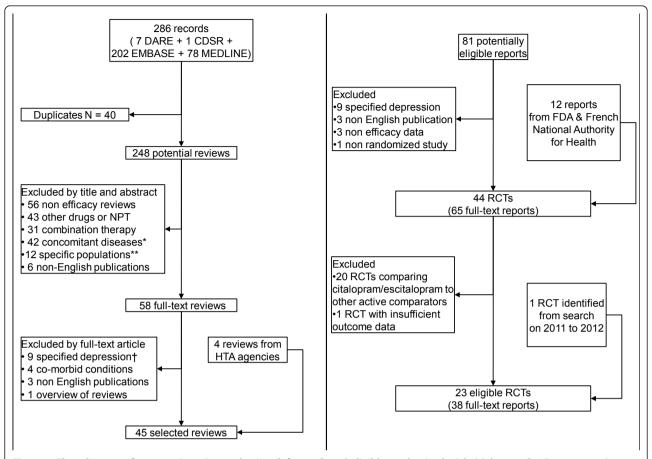


Figure 1 Flow diagram of systematic reviews selection (left panel) and eligible randomized trials (right panel). *Concomitant diseases: depression in patients with, for example, fibromyalgia and diabetes. **Specific populations: children, pregnant women. †Specified depression: end-of-life depression, postpartum depression.

Concerning acceptability, the proportion of treatment completers was greater with escitalopram than citalopram (Section 10, Additional file 1). For escitalopram versus citalopram, the random-effects combined OR was 1.27 (0.93 to 1.72), with moderate heterogeneity ($I^2 = 26\%$ and $\tau^2 = 0.04$).

Adjusted indirect comparisons of placebo-controlled trials

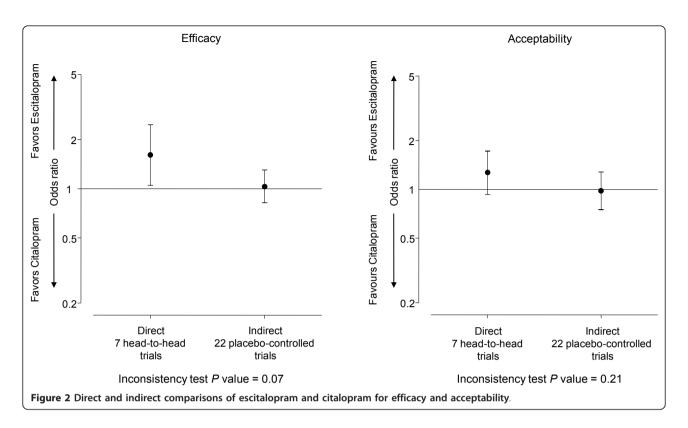
For the two meta-analyses of placebo-controlled comparisons of citalopram (n = 10 trials) and escitalopram (n = 12), we found no substantial heterogeneity across trials (I² = 0% and τ^2 = 0.00 for citalopram vs. placebo; I² = 27% and τ^2 = 0.02 for escitalopram vs. placebo), Section 6, Additional file 1. Patients and trial characteristics were similar for the two sets of placebo-controlled trials, see Section 6, Additional file 1.

The proportion of responders was significantly greater with citalopram and escitalopram than placebo and the two effect sizes were of similar magnitude. Random-effects combined OR 1.50 (1.27 to 1.78) for citalopram and 1.55 (1.33 to 1.82) for escitalopram. From these estimates, the adjusted indirect comparison OR for citalopram versus

escitalopram was 1.03 (0.82 to 1.30). We found a large inconsistency between the direct and indirect estimates (difference in log ORs 0.44, corresponding to a ratio of OR of 1.55, P = 0.07, Figure 2. Consequently, we could not combine the direct and indirect estimates in a network meta-analysis. Moreover, we could not perform a NNT analysis because of a lack of difference in efficacy between citalopram and escitalopram.

For each set of placebo-controlled trials, we found no evidence of small-study effect (See Section 12, Additional file 1; Egger's test P = 0.79 for citalopram vs. placebo and P = 0.46 for escitalopram vs. placebo).

Concerning acceptability, the proportion of treatment completers was lower with citalopram and escitalopram than placebo, with similar effect sizes, see Section 13, Additional file 1, the random-effects combined OR 0.91 (0.75 to 1.10) for citalopram and 0.89 (0.73 to 1.07) for escitalopram. From these estimates, the adjusted indirect comparison OR for escitalopram versus citalopram was 0.98 (0.75 to 1.28), with large inconsistency between the direct and indirect estimates (difference in log ORs 0.26,



corresponding to a ratio of OR of 1.30 (P = 0.21), Figure 2. We found no important heterogeneity in the two sets of trials ($I^2 = 0\%$ and $\tau^2 = 0.00$ for citalopram vs. placebo; $I^2 = 25\%$ and $\tau^2 = 0.03$ for escitalopram vs. placebo).

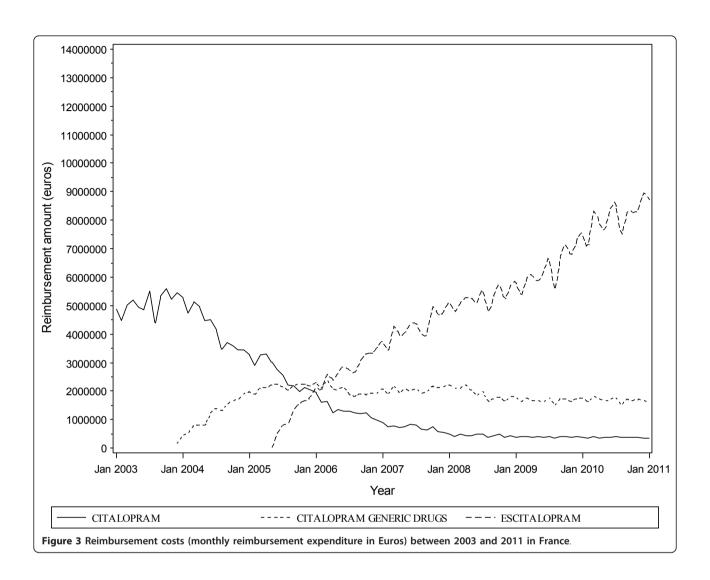
The sensitivity analyses of the direct and indirect comparisons after excluding trials without comparable dosages, with imputed outcome data or of older adults only gave results consistent with those from the primary analyses (data not shown).

Assessment of reimbursement costs for citalopram, its generic drugs and escitalopram

Sections 7 and 14, Additional file 1 show the evolution of the number of claims for each drug form. The projected results from the EGB sample showed a substantial decrease in consumption of citalogram between 2004 (2.1 million claims) and 2006 (0.7 million claims). This decrease was accompanied by an increase of approximately twice the claims for the generic forms of citalogram during the same period. Moreover, the new revised-formula escitalopram represented 40% of the market share in 2006 (1.7 million claims) after it was introduced to the market in April 2005. Between 2006 and 2011, claims for citalogram continued to decrease, to a lesser extent, and that for the generic forms continued to increase, to peak in 2008, which was followed by a slight decrease up to 2010. However, escitalopram claims grew even more steeply towards the end of 2010, reaching 5.4 million claims. By the end of 2010, escitalopram consumption had exceeded that of citalopram and its generic forms combined (5.4 million claims for escitalopram vs. 0.2 and 1.7 million for citalopram and its generic forms, respectively) (Sections 7, 16 and 17, Additional file 1).

Consumption in DDD units showed changes similar to reimbursement results; for citalopram consumption, the DDD units decreased from 73.9 million in 2004 to 7.6 million in 2010, whereas for escitalopram, the units increased from 15.7 million in 2005 to 193.9 million in 2010. For generic forms of citalopram, the DDD units were 55.2 million in 2005 and slightly increased to 58.8 million in 2010 (Sections 7 and 15, Additional file 1).

Reimbursement costs reflected the trends in consumption (Figure 3; Section 7, Additional file 1). The total monthly cost for the drugs was 5.6 million Euros when the generic forms were introduced into the market. Although the total monthly cost slightly decreased to 5.2 million Euros when escitalopram was introduced into the French market, in May 2005, the monthly cost reached 6.1 million Euros a year subsequently (Figure 4). The cost burden of escitalopram continued to increase, to reach 96.8 million Euros in 2010, as compared with citalopram, 4.4 million Euros (Figure 3). For the generic forms of citalopram, the cost was >20 million Euros from 2005 to 2010. Moreover, the reimbursement cost for escitalopram exceeded that of citalopram and its generic forms combined (Figure 5). Overall, the health cost burden of the three drug forms



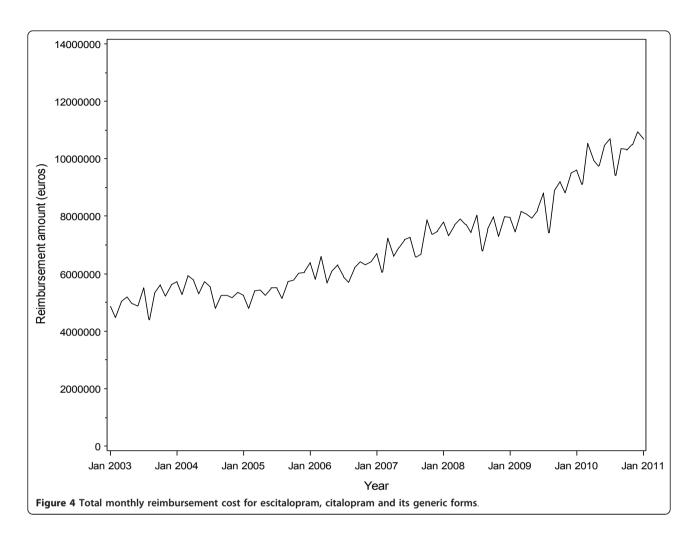
reached 120.6 million Euros in 2010 (see Figure 5 and Section 17, Additional file 1).

Discussion

We performed a large-scale systematic review to evaluate the impact of evergreening of citalopram with the chiral switch form escitalopram on efficacy, treatment acceptability and health insurance costs. We found substantial discrepancy between the direct and indirect comparisons of citalopram and escitalopram for short-term treatment efficacy and acceptability. The direct comparison showed clinical superiority of escitalopram over citalopram, but the indirect comparison showed no evidence of difference between the two. Our analysis of reimbursement costs for a large representative sample of French health insurance beneficiaries, showed that escitalopram took a large share of the market, with citalopram substantially lower. The generic forms of citalopram started to gain an expected share of the market, but the uptake was suppressed by

escitalopram competition. Moreover, escitalopram consumption overcame citalopram and its generic forms combined.

Network meta-analysis can be used to combine direct and indirect estimates of efficacy or acceptability. The analysis borrows strength from all the available evidence and increases statistical power and precision of estimates. However, we could not perform such a network meta-analysis because of the observed discrepancy between direct and indirect evidence. A possible explanation for the discrepancy is dose difference among trials; however, sensitivity analysis for comparable dosages showed consistent results. Another possible explanation could be bias in the direct comparison or the indirect comparison [27,31]. Head-to-head trials are usually considered the gold standard. However, such trials may favor the sponsored treatment [33,34] or the newest treatment [35-37]. In our analysis, most head-to-head trials, except two, were sponsored by the manufacturer (Lundbeck/Forest Lab). One of

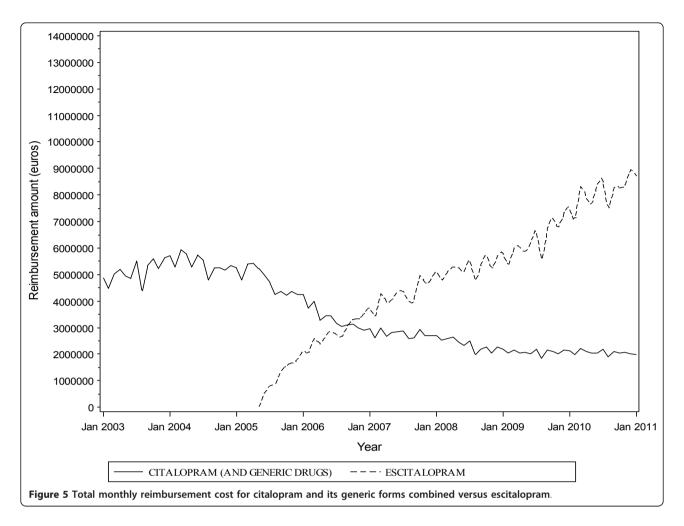


the two trials was sponsored by Arbacom, a Russian company with potential conflict of interest with the Danish manufacturer Lundbeck [38]. The trial results contained outlying results, with strong superiority of escitalopram over citalopram. The second trial was an institutional funded trial [32], and did not find any evidence of difference between the two drugs. Escitalopram was superior to citalopram in a network multiple-drug treatments meta-analysis of efficacy without placebo controlled trials [22]. However, citalopram was superior to escitalopram, with a statistical non-significance, in an extensive multiple-drug treatments meta-analysis that considered the entire network of second-generation antidepressant drugs and including placebo-controlled trials [21].

Our indirect comparison may have been biased. For instance, the characteristics of citalopram and escitalopram placebo-controlled trials may have greatly differed, which would have invalidated the adjusted indirect comparison. However, we found no evidence of unequal distribution of potential treatment effect modifiers. Placebo-controlled trials may have exhibited reporting bias.

Nevertheless, this bias is unlikely because as compared with active comparator trials, placebo-controlled trials are frequently registered with the FDA, which is considered a gold standard for placebo-controlled trials in the antidepressant field [39] and when we searched the FDA database, we identified five trials with unpublished data. As well, the indirect comparison may have had low statistical power [40]. However, we ensured a balance in the number of included trials, with at least 10 randomized comparisons for both citalopram and escitalopram versus placebo.

Our study has some limitations. In the comparative effectiveness analysis, we assessed treatment acceptability only and did not assess safety outcomes [21,22]. Our findings could not be generalized to other patent-extended medications using chiral switch or other indications for citalopram/escitalopram usage. Second, we examined the EGB sample [29], although the EGB is a representative sample of the SNIIR-AM database [30]. The EGB data limited our analysis to begin with 2003, so we were not able to look at the cost and consumption trends earlier than 2003.



Conclusions

We found strong uncertainty about the clinical benefits of escitalopram over citalopram. Given the likelihood of sponsorship bias for head-to-head trials and the absence of reporting bias for placebo-controlled trials [41], our adjusted indirect comparison may be less biased than the direct comparison. However, the market share of escitalopram increased substantially and suppressed that of the generic forms, which may have prevented a substantial cost savings for health insurance, especially if we assumed prescriptions shifted from escitalopram to generic citalopram. Finally, as evergreened medications are typically launched to the market before the patent of the original product expires - in the expectation of generic competition - it might be suitable to base the new product costs on the estimated price of the generic form, rather than on the current price of the originator. Moreover, health technology assessment agencies could redefine product innovation to reflect actual added benefits to patients and society. This might effectively make the evergreened product less cost effective and might help discourage this practice [42].

Additional material

Additional file 1: Section 1: Selection criteria and search strategy. Section 2: Methods and analysis details. Section 3: Selected trials. Section 4: Network analysis of trials for direct and indirect comparison and the number of trials in each comparison. Section 5: Characteristics of trials. Section 6: Characteristics of trials across different comparisons. Section 7: Consumption and cost analyses for the citalogram, generic citalopram, escitalopram from the French national health insurance information system. Section 8: Meta-analysis for efficacy data of head-tohead trials. Section 9: Funnel plot for efficacy data for head-to-head trials. Section 10: Meta-analysis for acceptability data for head-to-head trials. Section 11: Meta-analysis for efficacy data for placebo-controlled trials. Section 12: Funnel plot for efficacy data for placebo-controlled trials. Section 13: Meta-analysis for acceptability data for placebocontrolled trials. Section 14: Consumption levels (monthly no. of prescriptions) between 2003 and 2011 in France. Section 15: Consumption levels (monthly defined daily dose (DDD) units) between 2003 and 2011 in France. Section 16: Consumption levels for escitalopram versus citalopram and its generic forms combined. Section 17: Total consumption of escitalopram, citalopram and its generic forms.

Abbreviations

Cl: confidence interval; DDD: defined daily dose; EGB: Echantillon généraliste de bénéficiaires; MADRS: Montgomery-Åsberg depression rating scale; NNT:

number needed to treat; OR: odds ratio; RCTs: randomized controlled trials; SNIIR-AM: French National Health Insurance Inter-regime Information System

Acknowledgements

We thank Dr. Annie Rudnichi from the Haute Authorité de Santé and Marie Dalichampt for their help with querying the SNIIR-AM database, Laura Smales (BioMedEditing, Toronto, Canada) for editing the manuscript. An ethics statement was not required for this work and no funding was received for this work, no funding bodies played any role in the design, writing or decision to publish this manuscript. We had full access to all the data and take responsibility for the integrity of the data and the accuracy of the analysis.

Author details

¹Centre d'Epidémiologie Clinique, Hôpital Hôtel-Dieu, Assistance Publique-Hôpitaux de Paris, 1 place du parvis Notre Dame, Paris, 75004, France.

²INSERM U738, Hôpital Hôtel-Dieu, Assistance Publique-Hôpitaux de Paris, 1 place du parvis Notre Dame, Paris, 75004, France.

³Université Paris Descartes - Sorbonne Paris Cité, 12 Rue de l'École de Médecine Paris, 75006, France.

⁴French Cochrane Centre, Hôpital Hôtel-Dieu, 1 place du parvis Notre Dame, Paris, 75004, France.

⁵EHESP School of Public Health, Avenue du Professeur Léon-Bernard, CS 74312, Rennes, 35043, France.

⁶Department of Epidemiology, Columbia University Mailman School of Public Health, 722 West 168th Street, New York, NY 10032, USA.

Authors' contributions

AA contributed to the study design and performed the literature search, data collection and data interpretation. AA was also involved in drafting the manuscript. LT substantially contributed to the design, data collection and data analysis, and was also involved in the manuscript drafting and revising its intellectual content. GB contributed in gathering reimbursement data and its analysis, and also critically revised the manuscript for intellectual content. MD contributed to the conception and design of the study, and also was involved in the manuscript revision and approving its intellectual content. PR contributed substantially to the conception, design of the evergreening study and the interpretation of data, and was involved in revising the manuscript critically for intellectual content and has given the final approval of the version to be published. All authors have read and approved the manuscript for publication.

Competing interests

The authors declare that they have no competing interests.

Received: 11 July 2012 Accepted: 20 November 2012 Published: 20 November 2012

References

- Dwivedi G, Hallihosur S, Rangan L: Evergreening: a deceptive device in patent rights. Technol Soc 2010, 32:324-330.
- Bansal IS, Deeptymaya S, Bakshi G, Singh S: Evergreening a controversial issue in pharma milieu. J Intell Prop Rights 2009, 14:299-306.
- Wertheimer AI, Santella TM: Pharmacoevolution: the advantages of incremental innovation. IPN Working Papers on Intellectural Property, Innovation and Health. London, UK: International Policy Network; 2009.
- 4. Committee THoCH: The influence of the pharmaceutical industry. London, The House of Commons; 2006, 18-20, vol. vol.2.
- Whitehead BJ, Kempner Stuart, Kempner R: Managing generic competition and patent strategies in the pharmaceutical industry. J Intell Prop Law Pract 2008, 3:226-235.
- Hutchins M: Extending the monopoly how secondary patents can be used to delay or prevent generic competition upon expiry of the basic product patent. J Generic Med 2003, 57:57-71.
- Hemphill CS, Sampat BN: Evergreening, patent challenges, and effective market life in pharmaceuticals. J Health Econ 2012, 31:327-339.
- 8. Faunce TA, Lexchin J: 'Linkage' pharmaceutical evergreening in Canada and Australia. Aust New Zealand Health Policy 2007, 4:8.
- Hughes D: Less is more: medicines that require less frequent administration improve adherence, but are they better? PharmacoEconomics 2006, 24:211-213.
- GlaxoSmithKline Pharmaceutical: Evergreening. Global Public Policy Issues Middlesex, UK: 2011, 1-3.

- 11. Gaudry KS: Evergreening: a common practice to protect new drugs. *Nat Biotechnol* 2011, **29**:876-878.
- Hughes DA, Ferner RE: New drugs for old: disinvestment and NICE. BMJ 2010. 340:c572.
- 13. Kubler P: New dugs for old. Aus Prescriber 2006, 29:148-149.
- 14. Tucker GT: Chiral switches. Lancet 2000, 355:1085-1087.
- Svensson S, Mansfield PR: Escitalopram: superior to citalopram or a chiral chimera? Psychother Psychosom 2004, 73:10-16.
- 16. Dyer O: Lundbeck broke advertising rules. BMJ 2003, 326:1004
- Committee THoCH: The influence of the pharmaceutical industry. (Fourth report of the session). London, House of Commons; 20041, 2005.
- Smith V, Devane D, Begley CM, Clarke M: Methodology in conducting a systematic review of systematic reviews of healthcare interventions. BMC Med Res Methodol 2011, 11:15.
- 19. Lundbeck Clinical Trial Registry. [http://www.lundbecktrials.com].
- Forest Laboratories Clinical Trial Registry. [http://www.forestclinicaltrials. com].
- Gartlehner G, Gaynes BN, Hansen RA, Thieda P, DeVeaugh-Geiss A, Krebs EE, Moore CG, Morgan L, Lohr KN: Comparative benefits and harms of second-generation antidepressants: background paper for the American College of Physicians. Ann Intern Med 2008, 149:734-750.
- Cipriani A, Furukawa TA, Salanti G, Geddes JR, Higgins JP, Churchill R, Watanabe N, Nakagawa A, Omori IM, McGuire H, Tansella M, Barbui C: Comparative efficacy and acceptability of 12 new-generation antidepressants: a multiple-treatments meta-analysis. *Lancet* 2009, 373:746-758.
- 23. Turner EH, Matthews AM, Linardatos E, Tell RA, Rosenthal R: Selective publication of antidepressant trials and its influence on apparent efficacy. *N Engl J Med* 2008, **358**:252-260.
- Bucher HC, Guyatt GH, Griffith LE, Walter SD: The results of direct and indirect treatment comparisons in meta-analysis of randomized controlled trials. J Clin Epidemiol 1997, 50:683-691.
- Riley RD, Higgins JP, Deeks JJ: Interpretation of random effects metaanalyses. BMJ 2011, 342:d549.
- Song F, Loke YK, Walsh T, Glenny AM, Eastwood AJ, Altman DG: Methodological problems in the use of indirect comparisons for evaluating healthcare interventions: survey of published systematic reviews. BMJ 2009, 338:b1147.
- Song F, Altman DG, Glenny AM, Deeks JJ: Validity of indirect comparison for estimating efficacy of competing interventions: empirical evidence from published meta-analyses. BMJ 2003, 326:472.
- Peters JL, Sutton AJ, Jones DR, Abrams KR, Rushton L: Contour-enhanced meta-analysis funnel plots help distinguish publication bias from other causes of asymmetry. J Clin Epidemiol 2008, 61:991-996.
- Tuppin P, de Roquefeuil L, Weill A, Ricordeau P, Merlière Y: French national health insurance information system and the permanent beneficiaries sample. Rev Épidémiol Santé Publique 2010, 58:286-290.
- 30. de Roquefeuil L, Studer A, Neumann A, Merlière Y: The Echantillon généraliste de bénéficiaires: representativeness, scope and limits. *Prat Organ Soins* 2009, **40**:213-223.
- 31. ATC/DDD Index 2012. [http://www.whocc.no/atc_ddd_index/].
- Ou JJ, Xun GL, Wu RR, Li LH, Fang MS, Zhang HG, Xie SP, Shi JG, Du B, Yuan XQ, Zhao JP: Efficacy and safety of escitalopram versus citalopram in major depressive disorder: a 6-week, multicenter, randomized, doubleblind, flexible-dose study. *Psychopharmacology (Berl)* 2011, 213:639-646.
- Lathyris DN, Patsopoulos NA, Salanti G, Ioannidis JP: Industry sponsorship and selection of comparators in randomized clinical trials. Eur J Clin Invest 2010, 40:172-182.
- Lexchin J, Bero LA, Djulbegovic B, Clark O: Pharmaceutical industry sponsorship and research outcome and quality: systematic review. BMJ 2003. 326:1167-1170.
- Bero L, Oostvogel F, Bacchetti P, Lee K: Factors associated with findings of published trials of drug-drug comparisons: why some statins appear more efficacious than others. PLoS Med 2007, 4:e184.
- Chalmers I, Matthews R: What are the implications of optimism bias in clinical research? Lancet 2006, 367:449-450.
- Salanti G, Dias S, Welton NJ, Ades AE, Golfinopoulos V, Kyrgiou M, Mauri D, loannidis JP: Evaluating novel agent effects in multiple-treatments metaregression. Stat Med 2010, 29:2369-2383.
- 38. Newman M, Wright O: NHS pays millions of pounds more than it needs to for drugs. *The Independent 2011*, online 2011.

- Ioannidis JP: Effectiveness of antidepressants: an evidence myth constructed from a thousand randomized trials? Philos Ethics Humanit Med 2008, 3:14.
- 40. Mills EJ, Ghement I, O'Regan C, Thorlund K: Estimating the power of indirect comparisons: a simulation study. PLoS One 2011, 6:e16237.
- 41. Heres S, Davis J, Maino K, Jetzinger E, Kissling W, Leucht S: Why olanzapine beats risperidone, risperidone beats quetiapine, and quetiapine beats olanzapine: an exploratory analysis of head-to-head comparison studies of second-generation antipsychotics. *Am J Psychiatry* 2006, **163**:185-194.
- 42. Hoyle M: Future drug prices and cost-effectiveness analyses. *Pharmacoeconomics* 2008, **26**:589-602.

Pre-publication history

The pre-publication history for this paper can be accessed here: http://www.biomedcentral.com/1741-7015/10/142/prepub

doi:10.1186/1741-7015-10-142

Cite this article as: Alkhafaji et al.: Impact of evergreening on patients and health insurance: a meta analysis and reimbursement cost analysis of citalopram/escitalopram antidepressants. BMC Medicine 2012 10:142.

Submit your next manuscript to BioMed Central and take full advantage of:

- Convenient online submission
- Thorough peer review
- No space constraints or color figure charges
- Immediate publication on acceptance
- Inclusion in PubMed, CAS, Scopus and Google Scholar
- Research which is freely available for redistribution

Submit your manuscript at www.biomedcentral.com/submit

